

Fidelity U.S. Equity Currency Neutral Private Pool

POOL FEATURES

INCEPTION October 5, 2009

BENCHMARK **S&P 500 Index** -

Hedged CAD

INITIAL INVESTMENT \$150,000 minimum

MER 2.26%, as at

May 31, 2024

ASSET ALLOCATION PORTFOLIO MANAGER

POOL MANAGER

Christopher Lee

Why invest

- A core equity mandate that invests primarily in a diversified portfolio of U.S. companies.
- Offers a disciplined approach to managing sector risk, with a focus on driving returns through Fidelity's proprietary research.

RISK CLASSIFICATION³

		•		
LOW	LOW TO MEDIUM	MEDIUM	MEDIUM TO HIGH	HIGH

180

MANAGEMENT FEE (BASIS POINTS)

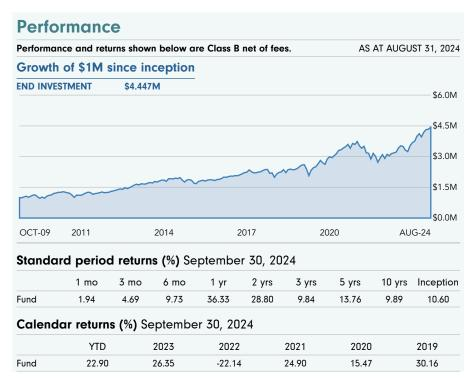
FEE REDUCTION ON POOL HOLDINGS' (BASIS POINTS)

· ·	
FIRST \$250K IN ASSETS	0
NEXT \$250K IN ASSETS	5
NEXT \$500K IN ASSETS	10
NEXT \$1M IN ASSETS	15
NEXT \$3M IN ASSETS	20
NEXT \$5M IN ASSETS	22.5
ASSETS OVER \$10M	25

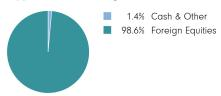
POOL CODES

CANADIAN DOLLAR

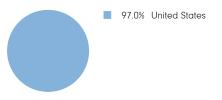
CLASS B	CLASS S8	CLASS S5
1057	1157	1257



ASSET MIX² - as at August 31, 2024



GEOGRAPHICAL MIX² - as at August 31, 2024



SECTOR MIX² as at August 31, 2024 30.9% Information Technology 12.2% Health Care 13.2% **Financials** 9.5% Consumer Discretionary Communication Services 8.5% Industrials 5.9% Consumer Staples 3.4% Energy Materials 2.1% Real Estate 2.3% Utilities

FIDELITY PRIVATE INVESTMENT PROGRAM

Top 10 holdings aggregate

Fidelity U.S. Equity Currency Neutral Private Pool, cont'd

AS AT JUNE 30, 2024 Nvidia – Information Technology Apple – Information Technology Microsoft – Information Technology Alphabet, Cl. C – Communication Services Amazon.com – Consumer Discretionary J. P. Morgan Chase – Financials Eli Lilly and Company – Health Care Exxon Mobil – Energy Meta Platforms – Communication Services Wells Fargo – Financials Total holdings

Fidelity U.S. Equity Currency Neutral Private Pool

- The Pool uses derivatives to mitigate exposure to changes in exchange rates between developed market currencies and the Canadian dollar. The investment approach used by the Pool, while effective in reducing exchange rate risk, will not completely eliminate the impact of currency fluctuations. The Pool's returns will differ from the local currency returns of its underlying investments.
- Uses the same proven investment approach offered to institutional investors such as pension funds, foundations and endowments.
- Focuses on U.S. equities for long-term growth, holding 75–125 stocks.
- Sector neutral, and diversified across all sectors of the U.S. economy, in roughly the same proportion (±1%) as the S&P 500 Index.
- Stays broadly diversified within each sector, and each sector is monitored by a dedicated analyst.
- Monitors more than 3,000 U.S. stocks, always looking for the best opportunities.

Pool management

42.8%

- The portfolio manager is Christopher Lee.
- The Pool combines the discipline of a sector-neutral investment approach with the freedom to pursue the best opportunities in the market through active stock selection.

Commissions, trailing commissions, management fees and expenses all may be associated with mutual fund investments. Please read the prospectus, which contains detailed investment information, before investing. The indicated rates of return are historical annual compounded total returns for the period indicated including changes in unit value and reinvestment of distributions. The indicated rates of return do not take into account sales, redemption, distribution or option charges or income taxes payable by any unitholder that would have reduced returns. Mutual funds are not guaranteed. Their values change frequently. Past performance may not be repeated. © 2024 Fidelity Investments Canada ULC. All rights reserved. Reproduction in whole or in part by any means prior to written consent from Fidelity Investments Canada ULC is forbidden. All trademarks and service marks appearing in this document belong to Fidelity Investments Canada ULC. Source: FMR LLC.

¹ Management fees do not include administration and other operating expenses and applicable sales tax. Fees are shown in basis points. Note that fee reductions are applicable only on that portion of assets that fall within the specified tier.

² The Pool invests its assets in units of Fidelity U.S. Equity Investment Trust. Holdings information shown on this page represents the Pool's exposure to the holdings of Fidelity U.S. Equity Investment Trust.

A fund's volatility is determined using a statistical measure called "standard deviation. Standard deviation is a statistical measure of how much a return varies over an extended period of time. The more variable the returns, the larger the standard deviation. Investors may examine historical standard deviation in conjunction with historical returns to decide whether an investment's volatility would have been acceptable given the returns it would have produced. A higher standard deviation indicates a wider dispersion of past returns and thus greater historical volatility. Standard deviation does not indicate how an investment actually performed, but it does indicate the volatility of its returns over time. Standard deviation is annualized. The returns used for this calculation are not load-adjusted. Standard deviation does not predict the future volatility of a fund. The investment risk level indicated is required to be determined in accordance with the Canadian Securities Administrators standardized risk classification methodology, which is based on the historical volatility of a fund, as measured by the ten-year annualized standard deviation of the returns of the fund. Standard deviation is used to quantify the historical dispersion of returns around the average returns over a recent ten-year period.