Fidelity International Equity Private Pool

POOL FEATURES

INCEPTION October 5, 2009

BENCHMARK MSCI EAFE Index

INITIAL INVESTMENT \$150,000 minimum

MER 1.12%, as at May 31, 2024

ASSET ALLOCATION PORTFOLIO MANAGER

POOL MANAGER

Patrice Quirion

Why invest

- · Offers a concentrated portfolio of the manager's best investment ideas.
- Focused on quality companies outside of North America that the portfolio manager believes are reasonably priced and that have the potential to exhibit predictable and durable earnings growth.
- Internationally diversified across sectors and industries.

RISK CLASSIFICATION⁴

		•		
LOW	LOW TO MEDIUM	MEDIUM	MEDIUM TO HIGH	HIGH

MANAGEMENT FEE (BASIS POINTS)

80

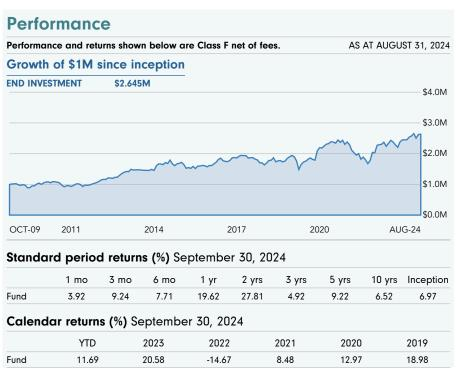
FEE REDUCTION ON POOL HOLDINGS1 (BASIS POINTS)

FIRST \$250K IN ASSETS	0
NEXT \$250K IN ASSETS	5
NEXT \$500K IN ASSETS	10
NEXT \$1M IN ASSETS	15
NEXT \$3M IN ASSETS	20
NEXT \$5M IN ASSETS	22.5
ASSETS OVER \$10M	25

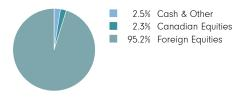
POOL CODES

CANADIAN DOLLAR

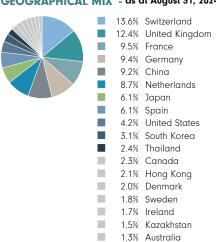
CLASS F	CLASS F8	CLASS F5
9613	9813	9713



ASSET MIX⁵ - as at August 31, 2024



GEOGRAPHICAL MIX³ - as at August 31, 2024



SECTOR MIX³ as at August 31, 2024 25.1% Consumer Discretionary Industrials 24.2% 15.8% **Financials** 9.9% Health Care 6.7% Information Technology 11.4% Consumer Staples 4.5% Materials

FIDELITY PRIVATE INVESTMENT PROGRAM

Fidelity International Equity Private Pool², cont'd

QUARTERLY TOP TEN HOLDINGS³ AS AT JUNE 30, 2024 Prosus – Consumer Discretionary Barclays – Financials Banco Bilbao Vizcaya Argentaria – Financials Clarivate – Industrials Alibaba Group – Consumer Discretionary Elis – Industrials Komatsu – Industrials Samsung Electronics – Information Technology SULZER AG (REG) – Industrials Reckitt Benckiser Group – Consumer Staples Total holdings 54

Top 10 holdings aggregate

Fidelity International Equity Private Pool

- Flexible "Go anywhere" mandate with broad investment parameters to allow for portfolio flexibility
- Uses a bottom-up, fundamentally driven investment process
- Concentrated, high conviction portfolio that is well diversified across sectors, subsectors and geographies
- "Quality at a Reasonable Price" investment style, targeting predictable, durable, growing businesses trading at a sustainable valuation

Pool management

35.4%

- Portfolio manager is Patrice Quirion.
- The portfolio manager invests with a quality-at-a-reasonable-price style-bias.
- The Pool is constructed to be concentrated and diversified.

Source: Fidelity Investments Canada ULC. Performance shows annual compounded returns as at September 30, 2024 (Series F) net-of-fees, in Canadian dollars.

Read a fund's prospectus before investing. Mutual funds are not guaranteed; their values change frequently and past performance may not be repeated. Investors will pay management fees and expenses, may pay commissions or trailing commissions and may experience a gain or loss. The indicated rates of return are the historical annual compounded total returns including changes in unit value and the reinvestment of all distributions and do not take into account sales, redemption, distribution, optional charges or income taxes payable by any security holder that would have reduced returns. If you buy other series of Fidelity funds, the performance will vary largely due to different fees and expenses. Investors who buy Series F pay investment management fees and expenses to Fidelity. Investors will also pay their dealer a fee for financial advice services in addition to the Series F fees charged by Fidelity. © 2024 Fidelity Investments Canada ULC. All rights reserved. Reproduction in whole or in part by any means prior to written consent from Fidelity Investments Canada ULC is forbidden. All trademarks and service marks appearing in this document belong to Fidelity Investments Canada ULC. Source: FMR LLC.

¹ Management fees do not include administration and other operating expenses and applicable sales tax. Fees are shown in basis points. Note that fee reductions are applicable only on that portion of assets that fall within the specified tier.

² Registered plan investors should be aware that the Pool may, from time to time, bear an income tax expense which will reduce returns.

³ The Pool invests its assets in units of Fidelity International Equity Investment Trust. Holdings information shown on this page represents the Pool's exposure to the holdings of Fidelity International Equity Investment Trust.

A fund's volatility is determined using a statistical measure called "standard deviation. Standard deviation is a statistical measure of how much a return varies over an extended period of time. The more variable the returns, the larger the standard deviation. Investors may examine historical standard deviation in conjunction with historical returns to decide whether an investment's volatility would have been acceptable given the returns it would have produced. A higher standard deviation indicates a wider dispersion of past returns and thus greater historical volatility. Standard deviation does not indicate how an investment actually performed, but it does indicate the volatility of its returns over time. Standard deviation is annualized. The returns used for this calculation are not load-adjusted. Standard deviation does not predict the future volatility of a fund. The investment risk level indicated is required to be determined in accordance with the Canadian Securities Administrators standardized risk classification methodology, which is based on the historical volatility of a fund, as measured by the ten-year annualized standard deviation of the returns of the fund. Standard deviation is used to quantify the historical dispersion of returns around the average returns over a recent ten-year period.